




088 TODA POWER PRODUCTS ■





TODA Sports Injection KIT

All production is done in house so a high standard of quality is assured.

TODA sports injection KIT improves engine response and power output, through the use of one throttle body per cylinder. Effective tuning per cylinder not compromised tuning with only one throttle body. Fine tuning of the injection system brings most of benefit in the lower to mid ranges of the power band especially & the top ranges as well.

Compared to an individual throttle: you also gain a smoother idling, when even you have to use large cams. (management ECU is required).

- ■Super response The improvement of the accelerator response is due to a reduction in volume of air within the manifold.
- ■Increased power (Improvement in aspiration efficiency) •Each intake is the same length.
 - ·Free flowing intake ports.
 - Individual throttle bodies are individually smaller in volume but
 - ·Airflow bench tested trumpet
- ■Bottom & mid range Reduces cylinder to cylinder breathing interference. This is due to the independent throttle bodies and more effective injector positioning.

HONDA



C30A/C32B/TODA C35B

C30A/C32B/T0DA C35B Sports Injection KIT ¥800,000

Throttle valve size ϕ 50mm

GTIspec

Based on our GT spec engine.

An individual throttle for each cylinder. Gives super response, and improvements through out the rev range to both power and torque. Pillow-ball ends are used in the throttle linkage for both accurate and precise throttle response.

C30A/C32B/TODA C35B Sports Injection KIT

17100-NSX-203	¥800,000	Throttle valve size <i>ϕ</i> 50mm	Trumpet 33mm
17100-NSX-206	¥800,000	Throttle valve ${\rm size}\phi 50{\rm mm}$	Trumpet 63mm
17100-NSX-208	¥800,000	Throttle valve ${\rm size}\phi 50{\rm mm}$	Trumpet 88mm

*Injectors not included



HONDAI



F₂0C

F20C/F22C (S2000) Sports Injection KIT ¥280,000 Throttle valve size ϕ 50mm

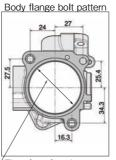
An individual throttle for each cylinder. Gives super response, and improvements through out the rev range to both power and torque.



F20C/F22C Sports Injection KIT

17100-F20-203	¥280,000	Throttle valve size $\phi 50$ mm	Trumpet 33mm
17100-F20-206	¥280,000	Throttle valve size $\phi 50$ mm	Trumpet 63mm
17100-F20-208	¥280,000	Throttle valve size $\phi 50 \mathrm{mm}$	Trumpet 88mm
		*Ini	ectors not included

**TODA throttle body is based on the TOYOTA AE101 manifold bolt pattern.



ZThrottle valve size





F20C(AP1) Big Single Throttle ¥50,000

Increased diameter from 62mm(stock size) to 65mm. The inlet has also been increased to a diameter of 70mm which ther tapers down to the throttle diameter of 65mm. Improvements in power through the extra air that this Big Single can now flow well as improved response.

- ■16400-F20-100(100,110,120 model)
- ■16400-F20-130(130 model)

F20C(AP1) Regulator Set Plate

Fuel pressure can be adjusted by using this together with NISMO product 22670-RR580/Regulator. With service hole for fuel pressure meter (PT1/8

■16611-F20-000



F20C/F22C (S2000) High Power Surge Tank ¥85,000

Inlet outer diameter 90mm. Inner diameter tapers down from 85mm to 80mm. 17110-F20-000

this surge tank ,#4 trumpet's upper clearance is 50mm approx.





Throttle valve size ϕ 50mm (Injectors not included)

In individual throttle for each cylinder. Gives super response, and improvements through out the rev range to both power and torque.

The standard trumpet length is 33mm.

*Delivery pipe designed to be used with standard K20A/DC5 injector nozzle size.









FYPER

K20A CL7(ACCORD EURO-R)

K20A(CL7) Accord Euro-R Sports Injection KIT ¥270,000

Throttle valve size ϕ 50mm (Injectors not included)

In individual throttle for each cylinder. Gives super response, and improvements through out the rev range to *The standard trumpet length is 63mm.

*Delivery pipe designed to be used with standard K20A/CL7 injector nozzle size.



■17100-K20-213 / 33mm trumpet ■17100-K20-216 / 63mm trumpet







*TODA throttle body is based on the TOYOTA AE101 manifold bolt pattern.

K20A(EP3/DC5) CIVIC·INTEGRA Type-R Big Single Throttle

Increased diameter from 62mm(stock size) to 64mm. The inlet has also been increased to a diameter of 70mm which then tapers down to the throttle diameter of 65mm. Improvements in power through the extra air that this Big Single can now flow as well as

■16400-K20-000



K20A(CL7) Accord Euro-R Big Single Throttle ¥60.000

Increased diameter from 62mm(stock size) to 64mm. The inlet has also been increased to a diameter of 70mm which then tapers down to the throttle diameter of 65mm. Improvements in power through the extra air that this Big Single can now flow as well as

■16400-K20-100



K20A FD2 (CIVIC-R)

K20A(FD2) CIVIC Type-R Sports Injection KIT ¥275,000

Throttle valve size ϕ 50mm (Injectors not included)

n individual throttle for each cylinder. Gives super response, and improvements through out the rev range to

The standard trumpet length is 63mm.

*Delivery pipe designed to be used with standard K20A/FD2 injector nozzle size.



■17100-K20-D13 / 33mm trumpet ■17100-K20-D16 / 63mm trumpet



K20A(FD2) Hybrid Pedal KIT (Including Accelerator Wire) ¥40.000

Hybrid pedal kit, designed to be used with Toda Sports Injection Ki replaces "Drive-by-wire" conventional throttle cable. *The accelerator sensor of a standa system can be used together

■17800-FD2-000



Air Filter & Trumpet SUS Mesh Cover for Sports Injection of NSX/S2000/DC5/EP3/CL7/FD2

■17220-TR0-000/ Air Filter & Trumpet SUS Mesh Cover SET ¥3,800 ×4

■17221-TR0-000/ Air Filter ¥3,000 ×4

■17222-TR0-000/ Trumpet SUS Mesh Cover ¥1,000 ×4

Always use trumpet mesh cover with Toda Air Cleaners. If not in some cases the foam filter(Toda Air Filter) may be be sucked into the throttle





High Power Surge Tank for DC5/EP3/CL7/FD2 ¥60,000

Inlet outer diameter 80mm. Inner diameter tapers down from 75mm to 65mm.



B16A/B16B/B18C-R

B16A/B16B/B18C-R Sports Injection KIT ¥260,000 Throttle valve \$\phi45\text{mm}\$ $\pm 270,000$ Throttle valve ϕ 50mm

An individual throttle for each cylinder. Gives super response, and improvements through out the rev range to both power and torque.

*The standard trumpet length is 63mm



B16A/B16B/B18C-R	Sports Injection	n KIT	=1
Throttle	17100-B16-453	¥260,000	Trumpet 33mm
Valve diameter	17100-B16-456	¥260,000	Trumpet 63mm
$\phi45$ mm	17100-B16-458	¥260,000	Trumpet 88mm
Throttle	17100-B16-503	¥270,000	Trumpet 33mm
Valve diameter	17100-B16-506	¥270,000	Trumpet 63mm
ϕ 50mm	17100-B16-508	¥270,000	Trumpet 88mm

*Injectors not included

INTEGRA

B18C

B18C Sports Injection KIT \pm 260,000 Throttle valve ϕ 45mm $\pm 270,000$ Throttle valve ϕ 50mm

An individual throttle for each cylinder. Gives super response, and improvements through out the rev range to both power and torque.

The standard trumpet length is 63mm.



	Throttle	17100-B18-453	¥260,000	Trumpet 33mm
	Valve diameter	17100-B18-456	¥260,000	Trumpet 63mm
	$\phi45\mathrm{mm}$	17100-B18-458	¥260,000) Trumpet 88mm
	Throttle	17100-B18-503	¥270,000	Trumpet 33mm
	Valve diameter	17100-B18-506	¥270,000	Trumpet 63mm
(ϕ 50mm	17100-B18-508	¥270,000) Trumpet 88mm
				*Injectors not included

High Power Surge Tank for DC2/EG6 ¥80,000

Inlet outer diameter 90mm. Inner diameter tapers down from 85mm to 80mm.





B16B-R/B18C-R

B16B-R/B18C-R (EK9/DC2) Regulator Set Plate

Fuel pressure can be adjusted by using this together with NISMO product 22670-RR580/Regulator. With service hole for fuel pressure meter (PT1/8).

■16611-B16-000






4AG 4Valve

AE86(4AG) Sports Injection KIT for "Small Port" design AE92 head. ¥260,000

*AE86 large port heads can use this kit

An individual throttle for each cylinder. Gives super response, and improvements through out the rev range to both power and torque.





4AG (4VALVE) Sports Injection KIT

	Throttie vaive diameter φ45mm -	17100-4AG-458	260,000円	Trumpet 88mm	
_	For 4AG 4VALVE ThrottleValve diameter ¢45mm -	17100-4AG-456	260,000円	Trumpet 63mm	
		17100-4AG-453	260,000円	Trumpet 33mm	

*Injectors not included

4AG 20Valve Trumpet Retainer ¥3,000/each for both kinds

TODA Air Trumpet can be directly attached to AE101 or AE111 throttle body.

*Trumpet is not included.




Installed image for AE101

- 17342-000-000 TOYOTA throttle inside diameter ϕ 48mm Screw hole pitch 73mm AE101(SILVER head cover)
- ■17342-000-001 TOYOTA throttle inside diameter ϕ 50mm Screw hole pitch 75mm AE111(BLACK head cover)

Super Flow Trumpet for 4AG 20Valve Straight Air Trumpet

TODA super-flow bench tested TODA designed Super Flow Trumpet. Bench testing using 4AG 20 valve engine showed a 5 H.P. gain over stock

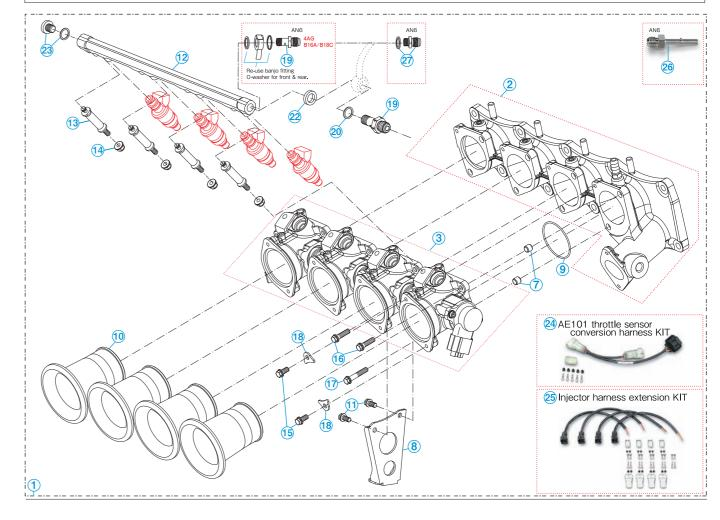






Trumpet 33mm17342-050-033 9,000円 Trumpet 63mm17342-050-063 9,000円 Trumpet 88mm17342-050-088 9,000円

TODA Sports Injection Parts List (i.e. AP1/S2000)



	Part No.	Name	Quantity	Price(per)		
7	99999-000-109	Dowel pin	8	¥200	Parts No.	Name
8	16411-TR0-001-1	Accel wire stay (F20C/B16A/B16B/B18C/-R)	1	¥3,500		Intake manifold $\phi 50 \text{ F20C}$
	16411-TR0-001-2	Accel wire stay (4AG)	1	¥3,500		•
	16411-TR0-001-3	Accel wire stay (K20A)	1	¥3,500	17100-K20-100	Intake manifold ϕ 50 K20A(DC5/EP3)
9	99999-000-110-1	Throttle body O-ring	4	¥350		Intake manifold ϕ 50 K20A(CL7/FD2)
10	17342-045-033	Super flow trumpet $\phi45$ mm L-33mm	4	¥9,000		Intake manifold ϕ 45 B16A·18C-R
	17342-045-063	Super flow trumpet $\phi 45$ mm L-63mm	4	¥9,000		Intake manifold \$\phi45 B18C
	17342-045-088	Super flow trumpet $\phi 45 \text{mm L-88mm}$	4	¥9,000	17100-B16-102	Intake manifold ϕ 50 B16A·18C-R
	17342-050-033	Super flow trumpet $\phi 50$ mm L-33mm	4	¥9,000	17100-B18-102	Intake manifold $\phi 50 \text{ B}18\text{C}$
	17342-050-063	Super flow trumpet $\phi 50 \text{mm}$ L-63mm	4	¥9,000	17100-4AG-101	Intake manifold \$\phi45 \text{ AG}\$
	17342-050-088	Super flow trumpet $\phi 50 \text{mm L-88mm}$	4	¥9,000	17100-NSX-100	Intake manifold \$\phi 50 NSX
11)	16411-TR0-021	Accel wire stay set bolt	2	¥100	3 16410-4AG-000	Throttle body assembly ϕ 45 4AG用
12)	16610-000-875	Fuel delivery rail 4AG(P87.5mm)	1	¥32,000	16410-K20-000	Throttle body assembly ϕ 50 K20A用
	16610-000-900	Fuel delivery rail B16·18C (P90.0mm)	1	¥32,000	16410-F20-000	Throttle body assembly ϕ 50 F20C用
	16610-000-940	Fuel delivery rail F20C (P94.0mm/inHφ10.7mm)	1	¥32,000	16410-B18-000	Throttle body assembly ϕ 45 B16A·B18C-R/B1
	16610-000-940-1	Fuel delivery rail K20A (P94.0mm/inHφ13.5mm)	1	¥32,000	16410-B18-001	Throttle body assembly φ50 B16A·B18C-R/B1
13)	16612-TR0-001	Fuel delivery rail stay L=31.8mm(F20C/K20A)	4	¥1,500		
	16612-TR0-002	Fuel delivery rail stay L=42.5mm(4AG/B16·18/NSX) 4	¥1,500		
14)	99999-000-102	Fuel delivery rail stay lower nut	4	¥50		
13)	99999-000-111	Trumpet set bolt (M6×10)	8	¥120		
16	99999-000-112-1	Throttle body set bolt upper (M6×22)	8	¥120		
Ī)	99999-000-113-1	Throttle body set bolt lower (M6×32)	4	¥120		
18	99999-000-100-2	Trumpet securing plate	8	¥480		
19	12312-4AG-000	Fuel union bolt 4AG/B16A·18C	1	¥7,500		
	12312-F20-000	Fuel union bolt F20C	1	¥7,500		
20	12312-F20-101	Fuel union bolt washer (F20C)	1	¥300		
<u>.</u>	12312-F20-100	Fuel union bolt spacer T=3mm (F20C)	1	¥700		
<u>.</u>	12313-4AG-000	Fuel delivery rail plug	1	¥600		
Ž4)	99999-000-114	AE101 throttle sensor conversion harness KIT	1	¥12,000	For 4AG	
	99999-000-114-1	AE101 throttle sensor conversion harness KIT	1	¥12,000	For F20C	
	99999-000-114-2	AE101 throttle sensor conversion harness KIT	1	¥12,000	For B16·18C/K20A	
 25)	99999-000-115	Injector harness extension KIT	1	¥8,000	The injector connector	design may vary, state injector type on ordering.
 26)	12314-000-001	Quick connect joint for fuel line (AN6)	1	¥6,000	AN6 can be attached in	a standard fuel hose by one pushing connection.
<u>)</u> 27)	12312-000-100	Fuel delivery rail joint (with O-washer)	1	¥2,500	For K20A/ NSX	